

# TBILISI IN FIGURES

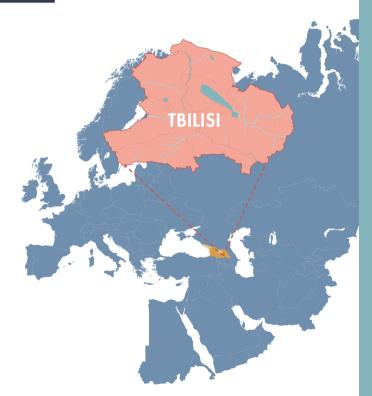
### **Economic Development Office**

Tbilisy City Hall

### **Preface**

The annual edition of Tbilisi statistics overview is published by the Economic Development Department of Tbilisi City Hall.

The publication provides general information on city developments and captures main economic trends.



### **Contents**

01. International Rankings ————————————————————————————————————	3
02. Tbilisi History ————————————————————————————————————	4
03. Urban Area & Climate ————————————————————————————————————	5
04. Politics & Urban Administration ————————————————————————————————————	7
05. People in Tbilisi ——————————————————————————————————	8
06. Living in Tbilisi ——————————————————————————————————	11
07. Tourism in Tbilisi ——————————————————————————————————	12
08. Culture & Leisure ————————————————————————————————————	13
09. Education & Research ————————————————————————————————————	
10. Economy of Tbilisi ——————————————————————————————————	15
11. Traffic & Mobility —	24
12. Twin & Partner Cities —	27

### **International Rankings**

#### **ECONOMIC FREEDOM INDEX 2022**



#### **THE GOOD COUNTRY 2021**



#### **EUROPEAN CITY BREAK INDEX 2022**

Most Affordable European City Destination



#### **BEST EUROPEAN DESTINATIONS 2021**

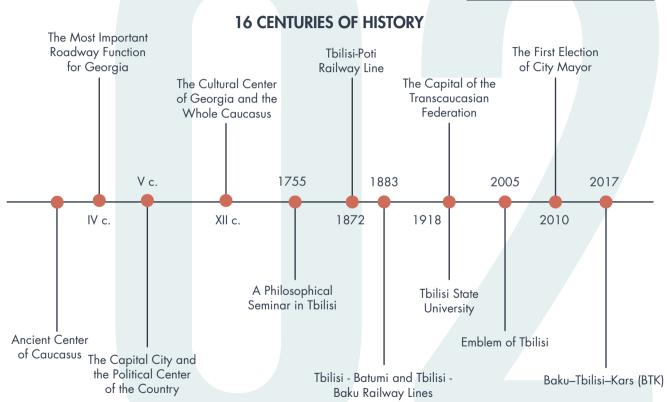
Best Destinations for Vaccinated Travelers



#### FDI INTELLIGENCE 2020-2021



# **Tbilisi History**



### **Urban Area & Climate**

#### **COORDINATES:**

41°43′0″N; 44°47′0″E; 41.71667°N; 44.78333°E

#### **LAND USE**

City area: 504 km<sup>2</sup> Perimeter: 171.7 km Build-up area: 165 km<sup>2</sup> Green space: 145.5 km<sup>2</sup>

Density: 2 383 per km<sup>2</sup>



#### **BUILDINGS**

Tallest building: the mast of

Lowest point: underground station Rustaveli 60 m

The highest elevation: 1 495 m The lowest elevation: 370 m.

# Tbilisi **274.5** m

**ROADS & RIVERS** 

Total length of roads: 3 323 km

Total space of roads:

184 393 m<sup>2</sup>

Total length of rivers:

86 930 m

Total area of rivers:

4 442 831 m<sup>2</sup>



Didube
Chugureti
Isani
Krtsanisi
Nadzaladevi
Gldani
Vake
Matataminda

**DISTRICTS** 

Mtatsminda Saburtalo Samgori

#### $km^2$ 8.4

14.3 16.7

31.7

50.3

42

61.7 73 75.5

128.4

### **Urban Area & Climate**



#### **CLIMATE & LOCATION**

Average annual temperature: 12.7 °C

Average monthly temperature:

January **0.9** °C July **24.4** °C

Average annual precipitation: 560 mm

Absolute min -23 °C

Absolute max 40 °C

Month	Air °C	Precipitation in mm	Sunshine hours	Relative Air moisturing
January	0.9	16	96	73
February	2.5	22	100	69
March	7.2	31	150	66
April	13.4	52	180	62
May	18	86	250	64
June	21.9	72	269	60
July	25.2	48	271	56
August	24.1	37	267	57
September	20	42	203	64
October	15	42	161	73
November	8	35	94	77
December	3.1	22	42	76

### **Politics & Urban Administration**

Tbilisi is a self-governing city. Self-governance is exercised by a representative branch – Tbilisi City Assembly and an executive branch – Tbilisi City Hall.

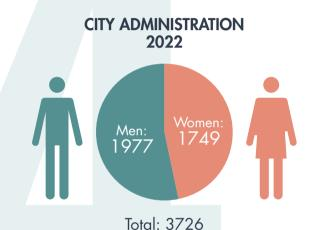
The City Assembly is composed of 50 members from which 10 members are elected according to local single-mandate majoritarian constituencies and 40 members proportionally in the entire territory of Tbilisi, according to 10 electoral districts.

The term of the City Assembly as well as for Mayor's Office is 4 years. The last election was held in October 2021 in which the Mayor of Tbilisi was directly elected by the citizens of Tbilisi.

The Mayor is the highest-ranking official and the head of Tbilisi Government

The government is made up of the Mayor, deputy mayors, heads of City Departments and governors of Tbilisi Administrative districts.

Kakha Kaladze is the Mayor of Tbilisi for the second term.



### AGE STRUCTURE

Number and gender balance of Tbilisi population (thousand)



### People in Tbilisi



#### **POPULATION 2022**

Total **1 241.7** mln

Women **55**%

Men 45%

# People in Tbilisi

#### LIFE EXPECTANCY

General: 72 y Women: **76.1** y

Men: **67.7** y



#### **MARRIAGE & DIVORCE**

Marriage 2022: **7 916** 

Divorce 2022: 4 934

Median age at

first marriage: 31.6 y



#### **VITAL STATISTICS 2022**

Births 14 202

Deaths 14 123

+79

#### **MULTIPLE BIRTHS**

Multiple births 2022: 747 Multiple births share in total births: **5.5**%



## People in Tbilisi

### SHARE OF TBILISI POPULATION IN GEORGIA 30%

#### **CITIZENSHIP:**

99% Georgian, 1% other

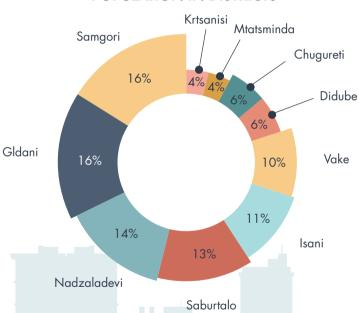
#### **NATIONALITIES IN TBILISI**

Azerbaijanian, Armenian, Russian, Ossetian, Yezidi, Ukrainian, Kist, Greek, Assyrian and Others

#### **AVERAGE AGE OF POPULATION:**

**36.3** y

#### **POPULATION IN DISTRICTS**



### Living in Tbilisi

#### **ECONOMIC ACTIVITY 2022**

Labor force: **490.3 th** Activity rate: **53.5**%

Unemployment rate: 19.5%

Employed: **394.7 th** Unemployed: **95.6 th** 

Outside labor force: 426.2 Labor force 15-24 y: 41.1 th

Employed: 25.6 th

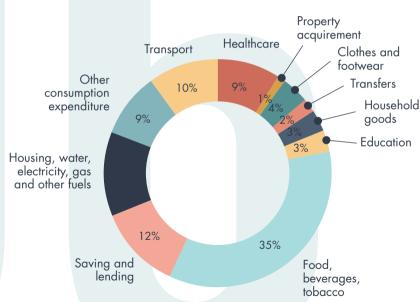
Average monthly earnings of employed: **528 USD** 

#### **GINI INDEX BY REVENUES: 0.34**

### CONSUMPTION BY POPULATION 2022:

Internet usage: 88.1% Mobile usage: 96.8%

### AVERAGE MONTHLY EXPENDITURES PER CAPITA 2022



### **Tourism in Tbilisi**

#### **VISITORS BY PURPOSE OF ARRIVALS 2022**

GUEST OF TBILISI BY COUNTRY OF ORIGIN 2022 (TOP 10)

Holiday, leisure

and recreation: 1 143 635 (54%)
Business trip: 375 831 (18%)

Medical care: 22 240 (1%)

Other: 577 708 (27%)

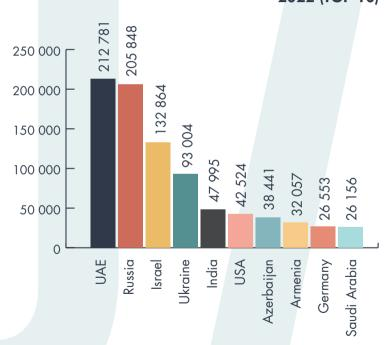
#### **SOME STATISTICS OF HOTELS 2022**

Hotels: **562**Beds: **28 042**Rooms: **13 638**Guests (th): **2 119.4**Employed: **8 385** 

#### GUESTS IN TBILISI 2022 (th):

Total: 3 163.3

Foreigners: **2 629.1** 



### **Culture & Leisure**

**MUSEUMS: 58** 

Visitors: 539 977 Exhibitions: 229 Excursions: 8 435



**CINEMAS: 6** 

Screen: **36** Seats: **4 694** 

Film premiers: 250

\_\_\_\_ ZOO:

Visitors: **243 556** 

**CITY-RUN PLAYGROUNDS:** 

Sports grounds: **756** 

Gym: 11

Open air gym equipment: 346

Parks and squares: 1130



**THEATRES: 27** 

Attendance: **354 523** Performance: **2 417** 



### **Education & Research**



### CHILDREN IN OFFICIAL CHILDCARE FACILITIES 2022/2023

Children: total 55 886



### SECONDARY EDUCATION IN TBILISI 2022/2023 (MES)

Pupils: total **223 203** 

+3 989 from 2021/2022



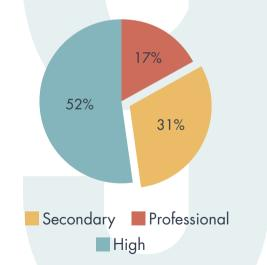
### HIGHER EDUCATION IN TBILISI 2022/2023

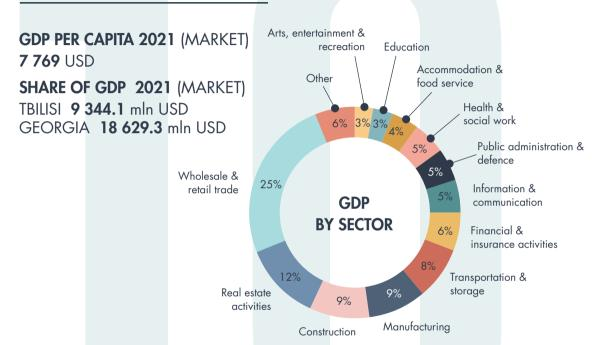
Universities: 40

Students: total: 121198

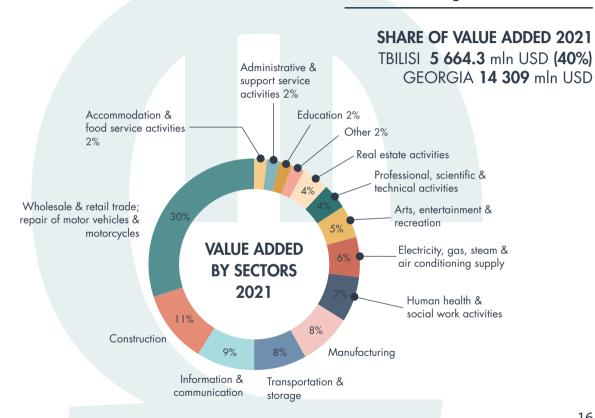
+1 836 from 2021/2022

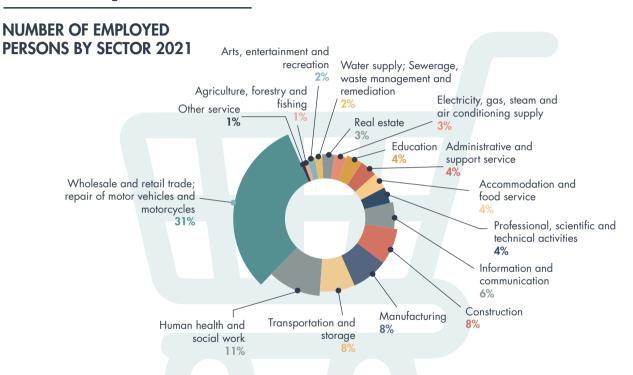
#### **EDUCATION LEVEL OF THE POPULATION**



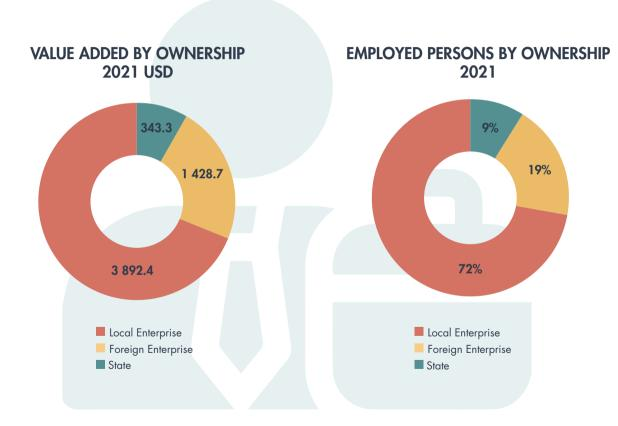


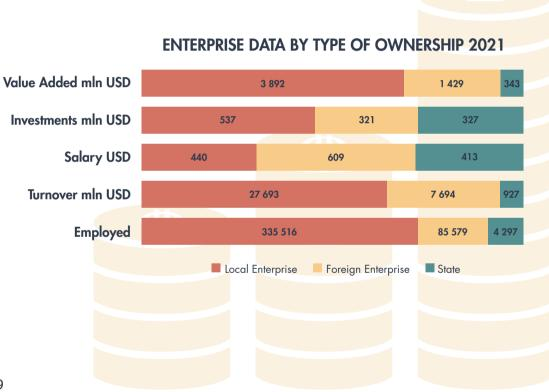
**AVERAGE EXCHANGE RATE 2022:** USD **– 2.9156;** EUR **– 3.0791 ANNUAL INFLATION RATE: 11.9%** (DEC.2022)

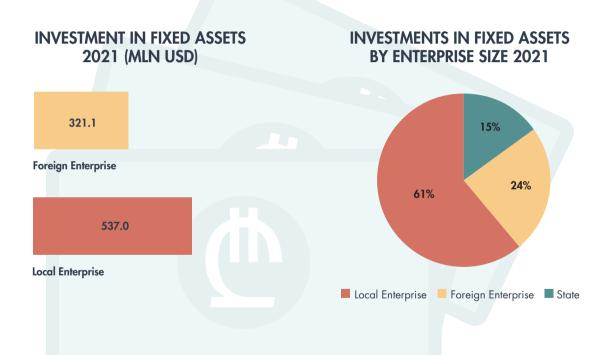




THE HIGHEST SALARY 2021: Mining and Quarrying – 1 145 USD
THE LOWEST SALARY: Administrative and support service activities – 298 USD



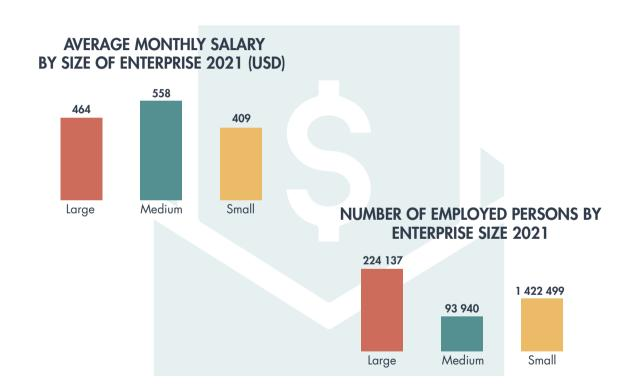




#### FDI – 58.744 (MLN USD 2022) TOP 10 INVESTOR COUNTRIES 2022



NUMBER OF REGISTERED BUSINESSES 2022		NUMBER OF BUSINESSES TOTALLY OR PARTLY OWNED BY FOREIGNERS 2022: 1308		
Total		100 721	Russia	570
Private Local Ow	mership	85 115	Azerbaijan —	205
Private Foreign C	) Wnership	12 843	Iran	201
State	·	548	Israel ————	323
Other		2 215	Ukraine ———	171
			Turkey —	165
			India —	164
			Belarus ————	128
			Germany —	93
			Egypt —	<b>7</b> 6
			USA —	74



# **Traffic & Mobility**

#### **PUBLIC TRANSPORT 2022**

	Passengers	Network km	Number of lines	
UNDERGROUND	127 838 966	57.18	2	
BUSES	140 214 460	2 739	129	
<b>ROPEWAY</b>	1 638 430	1 982	3	



# **Traffic & Mobility**

#### **PRIVATE TRAFFIC 2022**

Total registered cars: 325 074

Petrol: 175 384 Hybrid: 13 069 Electric car: 1 340 Diesel: 56 217

Gas: **227** 

Other: 78 791



# **Traffic & Mobility**

#### TBILISI INTERNATIONAL AIRPORT

Tbilisi	Airline Number	Passenger Flight	Cargo Flight	Other Flights	Arrival Passenger	Departure Passenger
2022	43	11 702	739	2 275	1 482 559	1 516 007

### Twin & Partner cities



www.saarbruecken.de



www. liubliana.si



www.nantes.fr



www.innsbruck.at Partner 1996



www.comune.palermo.it Partner 1996



www.atlantaaa.aov Partner 1997



www.bristol.aov.uk Partner 1997



Partner 1994 MINSK

www.minsk.gov.by



www.yerevan-city.am



www.odessa.ua



Partner 2006/Twin 2016



www.bakucity.az Partner 2007



www.cityofathens.gr

Partner 1997 **PARIS** 



www.paris.fr



www.jerusalem.muni.il

Partner 2010





www.kmv.gov.ua



www.astana.kz



www.istanbul.gov.tr



www.riga.lv



www.vilnius.it Partner 2013

Partner 2009 **KRAKOW** 



www.krakow.pl



Partner 2014 **GUANGZHOU** 



Twin 2011

www.Chisinau.md Partner 2014 LUBLIN

www.lublin.eu



Partner 2011

BUDAPEST

**DUBLIN** 



Twin 2015 **TEHRAN** 

Twin 2012

CAIRO

www.cairo.gov.tr



www.tehran.ir

Twin 2012 **DOHA** 



www.baladiyay.ga



Partner 2012

www.citv.kharkov.ua Twin 2018



city-adm.lviv.ua



www.lincoln.ne.gov www.eguanazhou.gov.cn



www.dublincity.ie

Twin 2016 SOFIA



www.sofia.ba



www.munlima.aob.pe

Twin 2022 **BUCHAREST** 

or.dma.www

### **Sources**

www.tbilisi.gov.ge	– Tbilisi Municipality City Hall
www.meteo.gov.ge	– The National Environmental Agency
www.geostat.ge	– Georgian National Statistics Agency
www.ttc.com.ge	– Tbilisi Transport Company
www.tbilisiairport.com ———	– Tbilisi Airport
www.napr.gov.ge	– National Agency of Public Registry
www.police.ge	– Ministry of Internal Affairs
www.kids.org.ge ————	– Kindergarten Management Agency
www.zoo.ge	– Tbilisi Zoo
www.cavea.ge	- Cavea Cinemas
www.census.ge	- 2014 General Population Census
www.heritage.org	- Index of Economic Freedom
www.goodcountry.org ———	- The Good Country Index
www.msda.ge —	- Municipal Services Development Agency

Tbilisi City Hall
Economic Development Department
7 Shartava str. 0160. Tbilisi. Georgia
economic@tbilisi.gov.ge
www.tbilisi.gov.ge